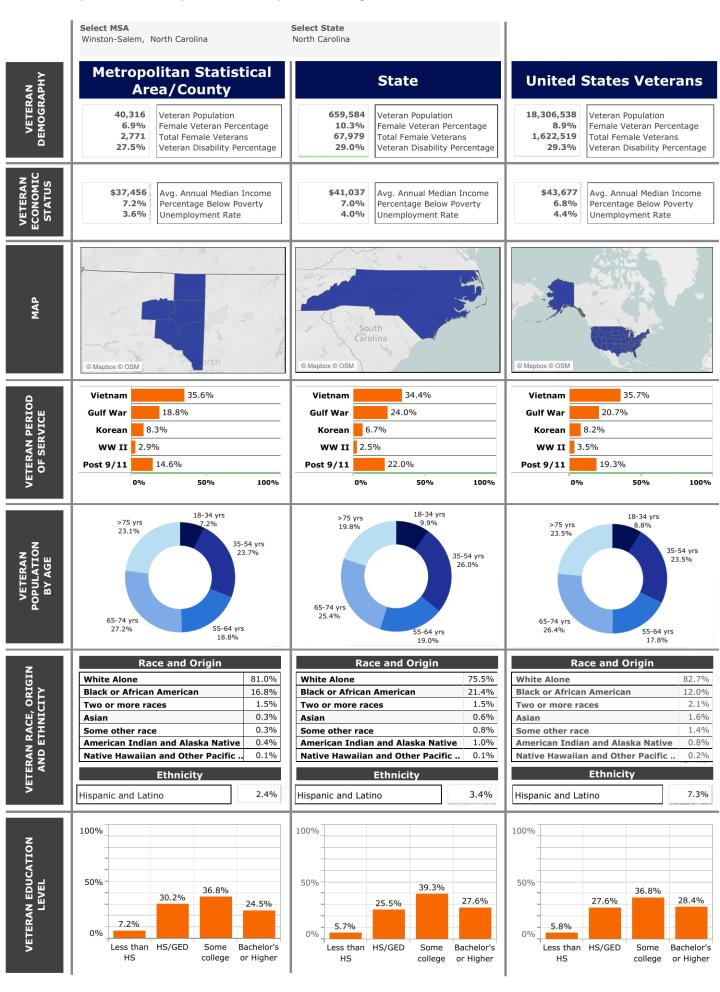
## Winston-Salem MSA



#### VETERANS STRATEGIC ANALYSIS & RESEARCH TOOL (V-START): Deloitte. COUNTY/MSA - STATE COMPARISON REPORT

To operate the tool, first select the state your Metropolitan Statistical Area (MSA) or county of interest lies in. The list of MSAs and counties will then filter to only contain those in the state you selected. If you select an MSA, the list of counties will update again to only contain the counties that lie within the MSA you selected. You may also select a county without selecting an MSA.



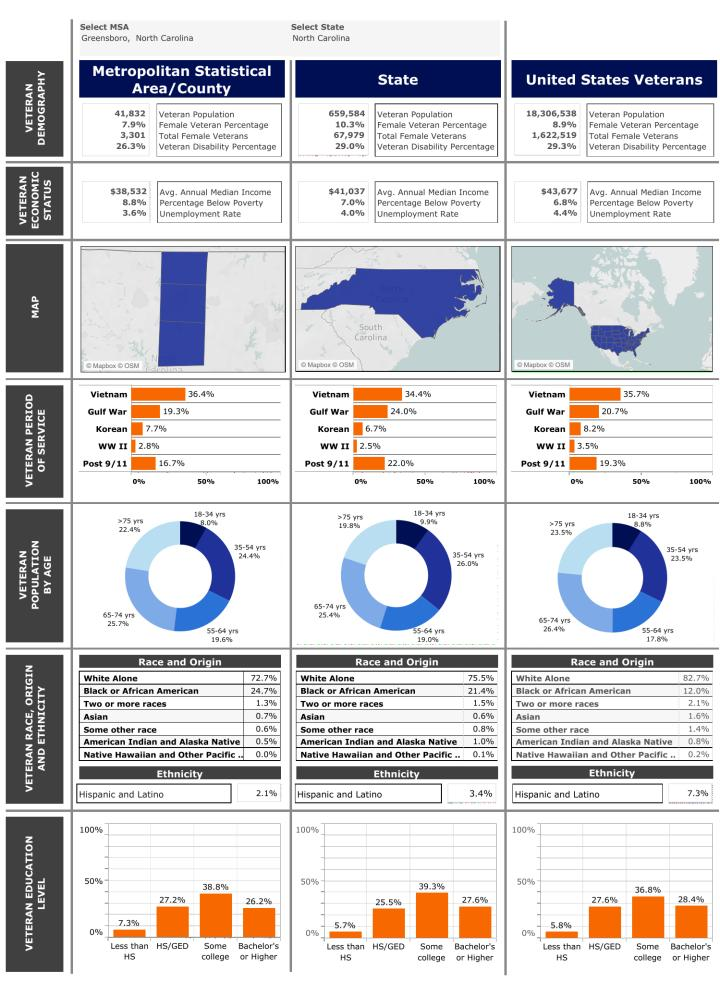
This report was prepared using the noted data sources and Deloitte is not responsible for the accuracy of this data. Data Set: 2019 ACS-5 yr estimates (2015-2019); Source: Census Bureau (<u>https://data.census.gov/cedsci/table?q=veteran%20status&hidePreview=false&tid=ACSST5Y2019.S2101&vintage=2019</u>)

## Greensboro MSA



### VETERANS STRATEGIC ANALYSIS & RESEARCH TOOL (V-START): Deloitte. COUNTY/MSA - STATE COMPARISON REPORT

To operate the tool, first select the state your Metropolitan Statistical Area (MSA) or county of interest lies in. The list of MSAs and counties will then filter to only contain those in the state you selected. If you select an MSA, the list of counties will update again to only contain the counties that lie within the MSA you selected. You may also select a county without selecting an MSA.



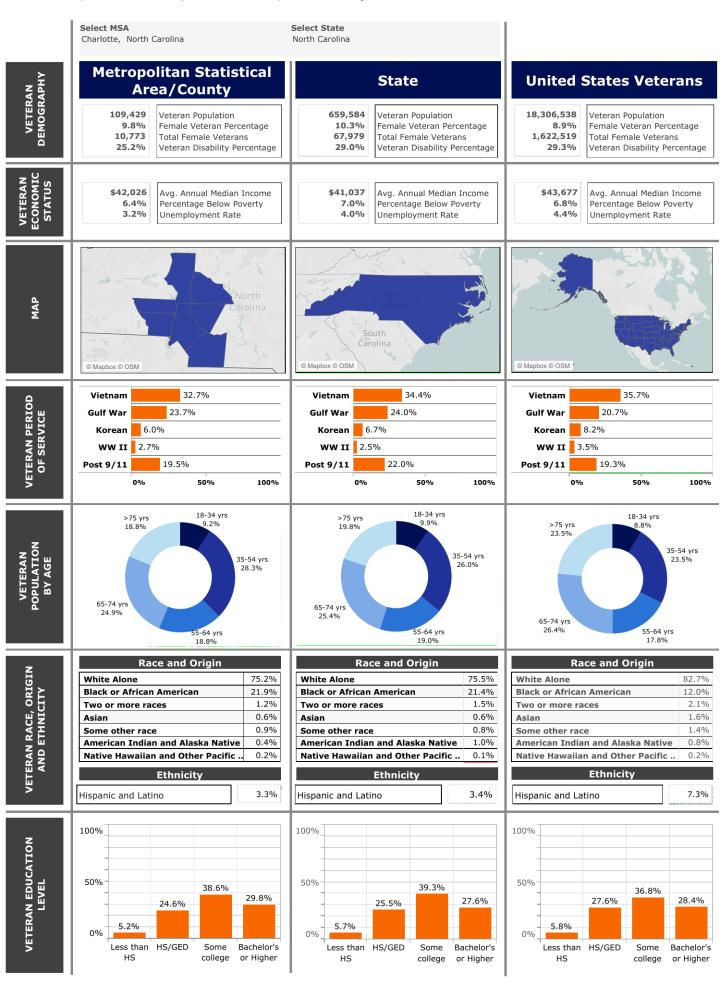
This report was prepared using the noted data sources and Deloitte is not responsible for the accuracy of this data. Data Set: 2019 ACS-5 yr estimates (2015-2019); Source: Census Bureau (<u>https://data.census.gov/cedsci/table?g=veteran%20status&hidePreview=false&tid=ACSST5Y2019.S2101&vintage=2019</u>);

## Charlotte MSA



#### VETERANS STRATEGIC ANALYSIS & RESEARCH TOOL (V-START): Deloitte. COUNTY/MSA - STATE COMPARISON REPORT

To operate the tool, first select the state your Metropolitan Statistical Area (MSA) or county of interest lies in. The list of MSAs and counties will then filter to only contain those in the state you selected. If you select an MSA, the list of counties will update again to only contain the counties that lie within the MSA you selected. You may also select a county without selecting an MSA.



This report was prepared using the noted data sources and Deloitte is not responsible for the accuracy of this data. Data Set: 2019 ACS-5 yr estimates (2015-2019); Source: Census Bureau (<u>https://data.census.gov/cedsci/table?g=veteran%20status&hidePreview=false&tid=ACSST5Y2019.S2101&vintage=2019</u>)

# ALL MSA's

Total Population	203,825
By Age Group	
Age Group	Population
18-34	17,062.12
35-54	52,725.86
55-64	39,360.4
65-74	58,271.73
75+	43,334.95

Unemployment Total	2,738	
% of Working Age Unemployed	3%	

Poverty Total	14,516.34	
% of total in poverty	7%	

Disability Total	54,672.81
% of total with Disability	32%

	Vet Pop	% Female	# Female	% w/Disability	Total Race non-white
National	18,306,538	8.9	1,622,510	29.3	18
State	659,584	10.3	67,979	29	25
Charlotte MSA	109,429	9.8	10,773	25.2	25.2
Greensboro MSA	41,832	7.9	3,301	26.3	27.8
Winston Salem MSA	40,316	6.9	2,771	27.5	19.4
MSA Total/Average	191,577	8.2	16,845	26.3	24.1